

IM Power Mobile App

New trading opportunities

OTE, a.s.

March 2021





Mobile and Safe: on tablet or smartphone



Trading on the intraday power market is now also possible through the mobile application OTE IM Power.

The market operator thus responds to the wishes of market participants and current trends in digitization and standards of services provided.

The OTE IM Power application complements the existing tools: OTE-COM and automatic communication. When trading, you can be logged in to the OTE-COM Power desktop application and simultaneously to the mobile application on all registered mobile devices.

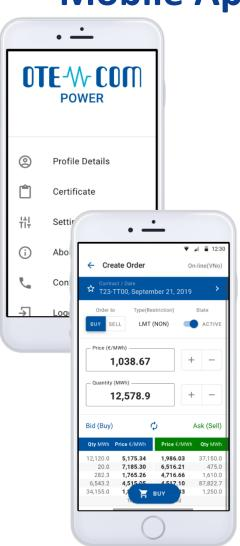








Mobile App IM Power Benefits



App with various features...

Settlement and balance overview

Order management

Current market situation overview

Back-up access in case primary access channels are unavailable

Intuitive, fast and secure to use

Secured and quick access to IM Electricity platform

Customizable user settings

Optimized for mobile devices



Two Access Options Available

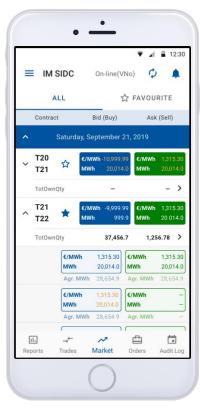
Active Access

- Access to the trading platform and trading results – read only
- Order management: Create, Deactivate, Modify, Cancel (with minor differences compared to OTE-COM platform.



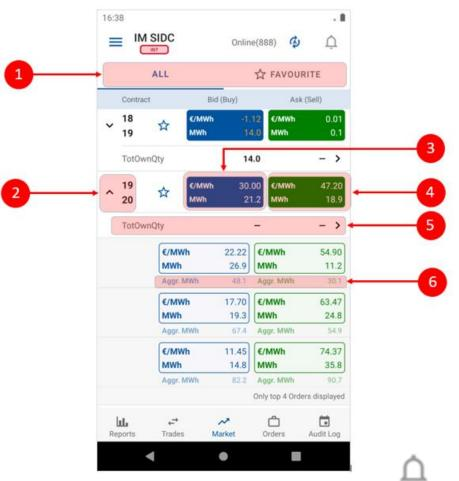
Passive Access

- Access to the trading platform and trading results – read only
- Does not allow to manage orders





MARKET screen



- 1. Filtering between all and favorites contracts
- 2. The name of the contract with the possibility of opening/closing of the market depth
- Best order to buy after clicking user is forwarded to the Create Order screen – create order Sell / Quick Accept
- Best order to sell after clicking user is forwarded to the Create Order screen – create order Buy / Quick Accept
- Total Own Quantity + after clicking user is forwarded to Orders by contract screen
- 6. Aggregated quantity (MWh)

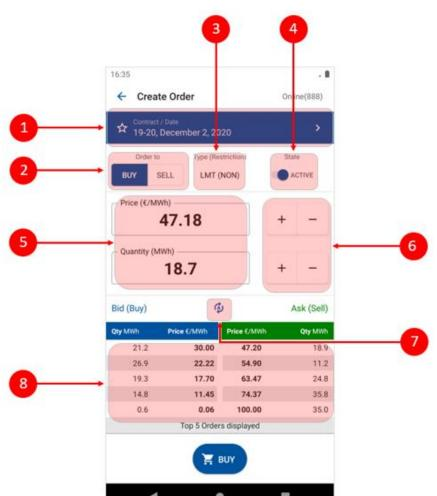
News – contains information messages, also signals new VIP news (colored icon indicates unread messages)



Page: 5



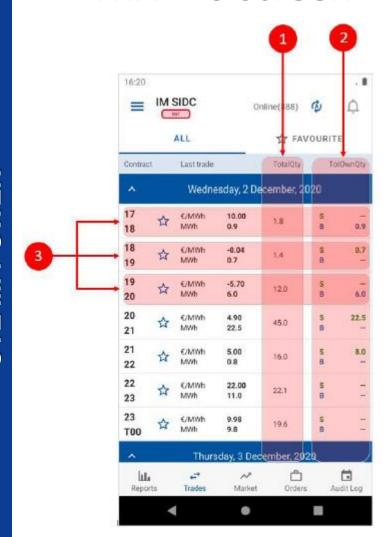
CREATE ORDER screen



- Date and name of the contract –contract selection
- Order to switch button to select the buy/ sell operation
- Type display of order type and its restriction (LMT/ICB/BLK, (NON)/(FOK)/(IOC)/(AON))
- State switch button for setting the active / inactive order
- 5. Quantity / price setting field using the keypad
- 6. Quantity / price setting buttons
- 7. Update content manually
- 8. View of a maximum five best orders to buy and sell



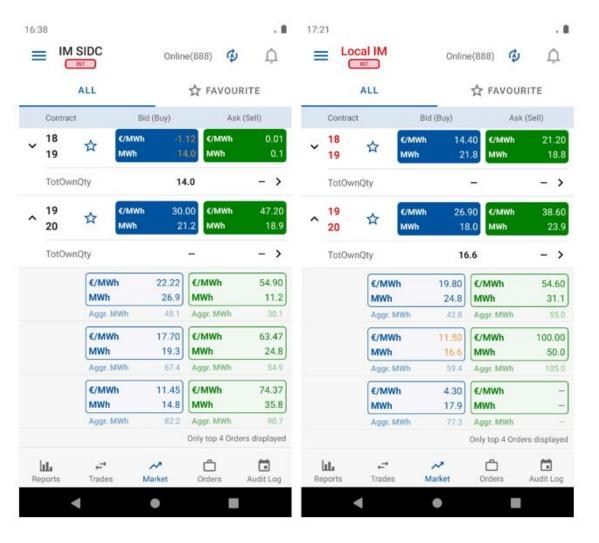
TRADES screen



- TotalQty quantity of all trades created on a given contract in MWh
- TotOwnQty Total own quantity
 - The total quantity sold, calculated as the sum of all trades for a given contract where the participant acts on the sales side in MWh
 - The total quantity purchased, calculated as the sum of the quantity of all trades for a given contract where the participant acts on the purchase side in MWh
- Click on the contract for displaying the Trading History screen



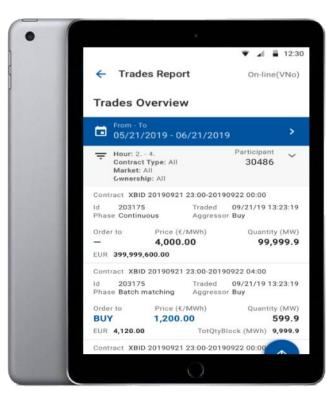
Difference between SIDC and Backup IM





Examples of other features







- Customizable refresh rate.
- Detailed app description is available in <u>user manual</u>.
- Fast internet connection required



Application availability

- OTE IM Power application is available for both Android and iOS
 - Google Play https://play.google.com/store/apps/details?id=cz.otecr.mobile.vdt.production



AppStore
https://apps.apple.com/us/app/ote-im-power/id1536961358



- More information is available on our website.
- For further information, please contact us:
 - market@ote-cr.cz
 - +420 296 579 173



TE Combining opportunities with markets